Sevilla Airport 2023



Sevilla

SPC

VDE

QGZ

TFS





Highlights 2019 · 2023

Sevilla



2019

2022

2023

Pax

7,5M

6,8M

8,1M

% Var. previous year

% Var. 23

% Var. 23-1

18,2 %

19,1 %

7,0 %



64K

60K

65K

% Var. previous year

10,7 %

_ _ _

% Var. 23-1

7,3 %

1,0 %





9,9M

% Var. previous year

-21,0 %

10,0M

% Var. 23-22

9,5 %

10,9M

% Var. 23-19

10,3 %

Source:

Highlights 2023

Sevilla



<u>ភ</u>លំ Avg. pax / week

155K

Avg. ops / week 🖫

1.246



Destinations

80

Destinations

New Destinations



Airlines

Routes

Domestic

33

International



Pax profile

18% business

· Residence ·

33% SVQ apt. province

39% rest of Spain



28% foreign



Info

· Runway cap. ·

Ops. dep: 15

Ops. arr: 15

Total ops: 25

Sources:

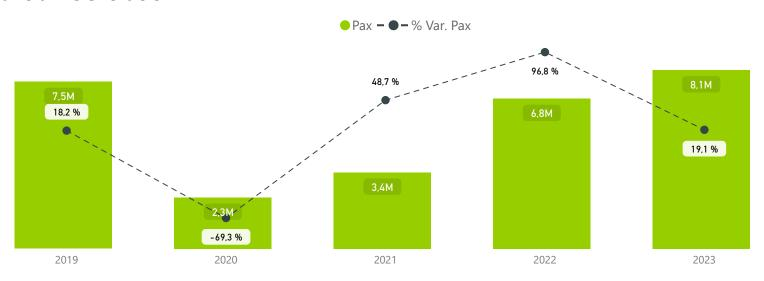
* + 5,000 pax/year. Aena. Provisional non-audited data 2023 (round trip)

Aena surveys

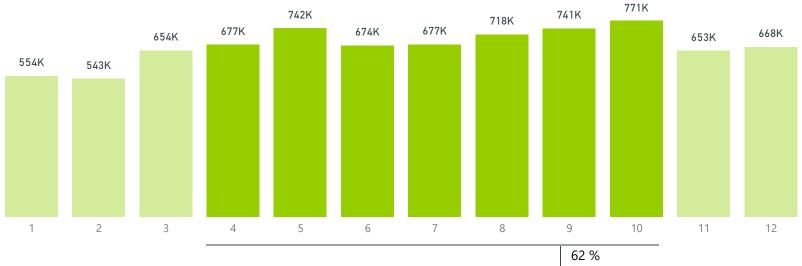
Sevilla



Annual traffic evolution



Monthly traffic evolution · 2023

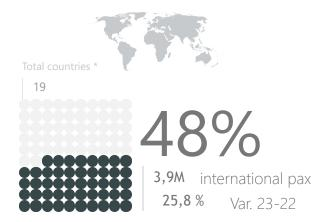


Sevilla





International



Domestic

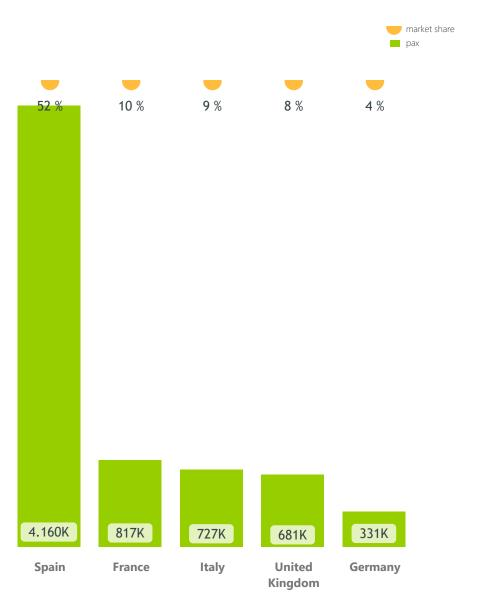




Source:

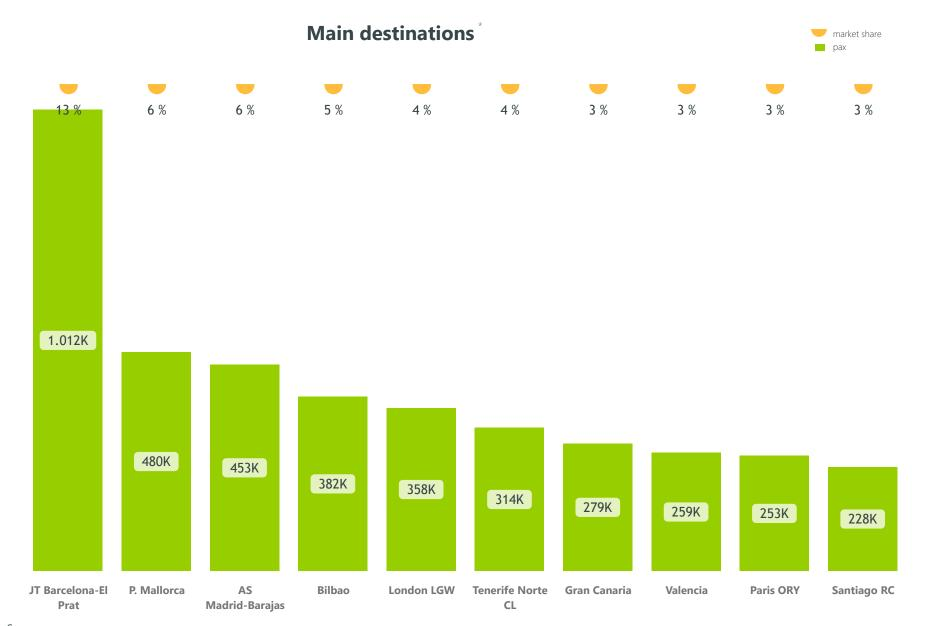


Main countries*









Source:

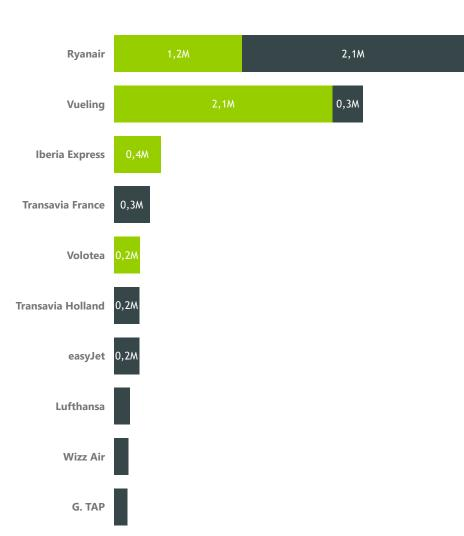
^{* + 5,000} pax/year. Aena. Provisional non-audited data 2023 (round trip)

Sevilla



Main airlines ^{*}





| Airline | Pax | % Var. 23-22 | Share | Routes * |
|-------------------|-----------|--------------|-------|----------|
| Ryanair | 3.357.274 | 23 % | 42 % | 57 |
| Vueling | 2.386.527 | 10 % | 30 % | 14 |
| Iberia Express | 448.475 | 25 % | 6 % | 1 |
| Transavia France | 341.384 | 20 % | 4 % | 4 |
| Volotea | 246.220 | 13 % | 3 % | 4 |
| Transavia Holland | 244.095 | 18 % | 3 % | 3 |
| easyJet | 241.036 | 31 % | 3 % | 2 |
| Lufthansa | 151.140 | 5 % | 2 % | 2 |
| Wizz Air | 135.099 | 339 % | 2 % | 3 |
| G. TAP | 128.272 | 35 % | 2 % | 1 |

| Airlines | Charter | |
|----------|-------------------|--|
| 21 | 1 % | |
| [[| 71K Pax | |

Source:

^{* + 5,000} pax/year. Aena. Provisional non-audited data 2023 (round trip)

Route map · Domestic · 2023

Sevilla















New destination



Source:

Aena. Provisional non-audited data 2023 (round trip)

Destination: airport pair. Route is destination by airline

Destination: +5,000 pax/2023

New destination: +5,000 pax/2023 and -1,000 pax/2022

Route map · Europe · 2023

Sevilla













| Top countries | Destinations |
|----------------|---------------------|
| Italy | 13 |
| France | 9 |
| Germany | 7 |
| United Kingdom | 6 |
| Netherlands | 2 |

Source:

Aena. Provisional non-audited data 2023 (round trip)

Destination: airport pair. Route is destination by airline

Destination New destination

Destination: +5,000 pax/2023

New destination: +5,000 pax/2023 and -1,000 pax/2022

Route map · Africa · 2023

Sevilla





Pax

158K





Destinations



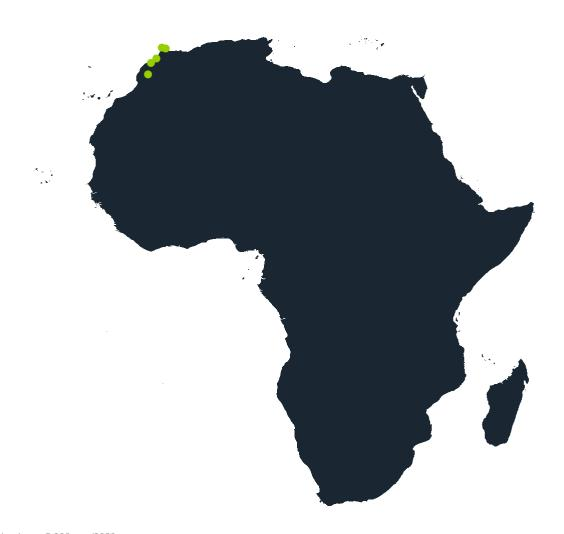
Routes

Top countries

Destinations

Morocco





Source:

Aena. Provisional non-audited data 2023 (round trip) Destination: airport pair. Route is destination by airline Destination: +5,000 pax/2023

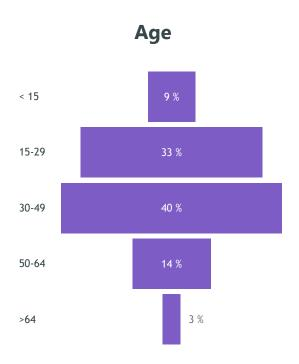
New destination: +5,000 pax/2023 and -1,000 pax/2022

Passenger profile

Sevilla



Gender



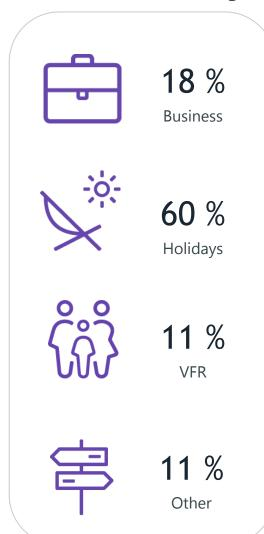
Source:

Aena surveys (sample=2,302)

Data collected from June 24 to 30, 2022

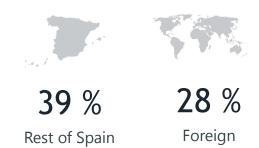
Expansion: Departing commercial passengers in 2023

Reason for travelling

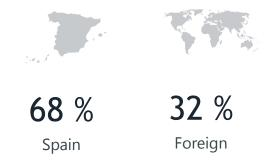


Residence

33% SVQ apt. province



Nationality



Operational data

Sevilla



Capacity **7.7 M** passenger

Summer 24

| | | Arrivals | Departures | |
|--------------------|----------|--------------------------------------|----------------------|--|
| Terminal capacity | Ope/H | 4 Non UE | 5 Non Sch | |
| | Pax/H | 3,500 1,500 Non Sch 650 Non UE | 2,000 700 Non Sch | |
| | Arrivals | Departures | Total | |
| Runway capacity | 15 | 15 | 25 | |



⇒ Commercial aviation parking stands: 33

⇒ Air bridge: 6

7 A-320 / B-737-800 2 A-350-900 / B-747-400 15 A-321 / B-737-900 1 B-767-300 6 ATR-72 / CRJ-1000 2 B-757

⇒ Code OACI: LEZL

⇒ Code IATA: SVQ

⇒ Altitude (reference point): 34 m

⇒ Reference temperature: 36°C

⇒ Service timetable (UTC):

S: 04:30-23:00 (PS 2 HR PPR)

W: 05:30-00:00 (PS 2 HR PPR)

⇒ Fire category: 7 (8, 9 occasionally)

Runway:

⇒ 09/27 (3,364 x 45m)

Infrastructures & facilities

Sevilla





Terminal building



1 Runway CAT I



35 Check-in counters



1 (176 m² VIP lounge



Security personnel



18+1
Boarding gates



34
Parking places
6
Boarding airbridges



9 (3,351 m²) Restaurants and cafeterias



S: 04:30-23:00

PS 2 HR PPR

W: 05:30-24:00

PS 2 HR PPR



8+2 special Baggage reclaim carousel



4,083
Parking offer



11 (1,623 m²) Shops and duty free



Wifi area



Passengers info



Luggage trolleys



Car hire



Banking services



Lost and Found



Luggage services



Accessibility for PMR



Special needs passengers



Medical care

Quality, environment & awards

Sevilla





The airport is focused on having the best image possible. Seville Airport has implemented an Integrated Quality and Environmental Management System, certified according to ISO 9001 and ISO 14001 standards.

Sevilla Airport was certified by the Spanish Aviation Agency (AESA), according to EU 139/2014 regulation



The airport got `The Voice of the customer' recognition by ACI World in 2021.

CAPA-Center for Aviation awards Seville Airport with the Excellence Award for aerodromes with less than 10 million passengers, in recognition of its strategy to grow and diversify its traffic.

Best airport of Europe in the "5 to 10 million passenger" category at the XIV ACI Europe Award in 2018.







Yearly **quality surveys** for airlines and passengers are carried out in order to monitor their perception of the airport services.

Our commitment with sustainability

AENA and the Sustainable Development Goals





Towards Sustainable Development

We guarantee sustainable consumption modalities

We generate a sustainable economic growth

We promote diversity and social inclusion

We strengthen partnerships to achieve sustainable goals

We protect the environment and fight against climate change

Sevilla





FTSE4 Good Index

The analyst FTSE Russell assesses Aena Annually in terms of sustainability, having obtained a 5 out of 5 for its ESG performance in 2023.

Member of Dow Jones Sustainability Indices

Powered by the S&P Global CSA

Dow Jones Sustainability Index

Aena scored 75 points in the environmental category and 72 points in the social category (out of 100), making it the fourth most sustainable company globally in the transportation and infrastructure sector.



UN Global Compact

Aena has adhered to the Global Compact by supporting its ten principles since 2017.



Climate Leaders

Aena made it onto the "Europe's Climate Leaders 2023" list, compiled by the Financial Times, securing the top spot in Spain's transportation sector.





More significant targets and projects







2026





2030







Renewable energy

- · Photovoltaic plan
- · 100% purchase electricity through renewable energy guarantees of origin



Sustainable mobility

- · Charging points for electric vehicles
- · Eco-cars fleet plan



Climate Action Plan

· It includes appropriate management, monitoring and communication mechanisms

Incentives & marketing support

Sevilla





Incentives and discounts



A very diverse programme of rate incentives for airlines







Marketing Support



Marketing campaigns to promote new routes





Thank you







Company committed to the United Nations Sustainable Development Goals (SDGs)



